Style, Functionality, Durability. Choose the storm door that is right for your home. Acclimated Storm

Doors are built to stand the test of time while adding value & charm.

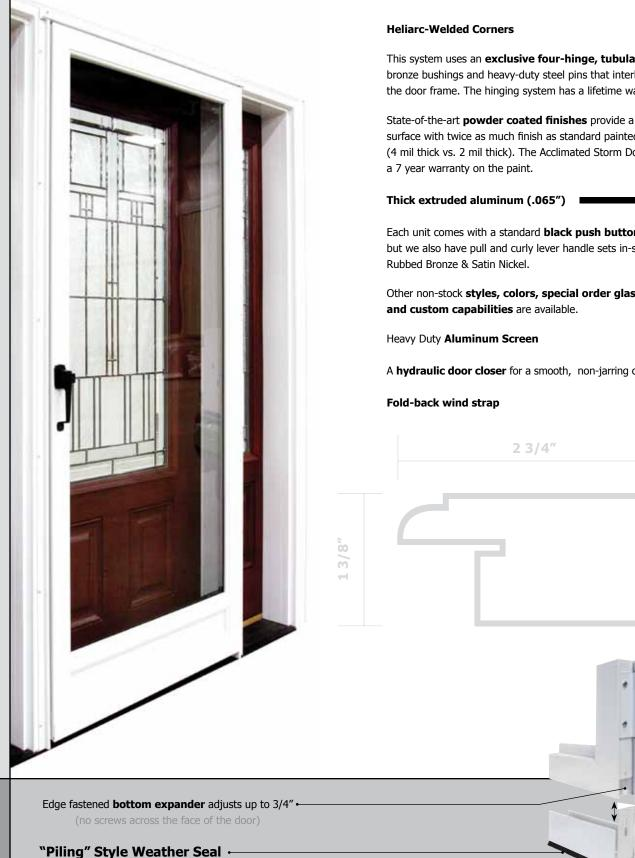






Acclimated Storm Doors

Whether you're looking for a traditional, contemporary, elegant, or informal look, there is an Acclimated Storm Door that is just right for you, in-stock from Bayer Built...



This system uses an **exclusive four-hinge**, tubular design with bronze bushings and heavy-duty steel pins that interlock within the door frame. The hinging system has a lifetime warranty.

State-of-the-art **powder coated finishes** provide a painted surface with twice as much finish as standard painted storm door (4 mil thick vs. 2 mil thick). The Acclimated Storm Door has

Each unit comes with a standard black push button handle set but we also have pull and curly lever handle sets in-stock in Oil

Other non-stock styles, colors, special order glass options,

A **hydraulic door closer** for a smooth, non-jarring closing action.

Stock Styles

S

UO

pti

0

0

0

Storm

ç

Sto

uo

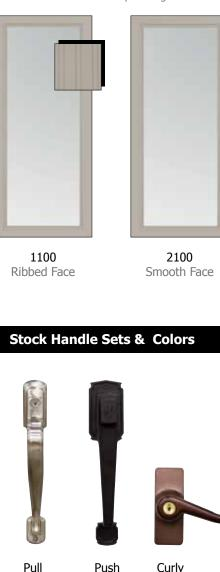
Ζ

σ

an

Stock

Acclimated Storm Doors are pre-hung in the storm door frame. They are pre-drilled for the handle set, closer & wind strap, ready to install.




Stock Colors

Handle



Button

Lever






Our brush-type, bottom weather seal will not bind, twist, or tear like most traditional vinyl sweeps.

*Burgundy Wine *Bronze *Bahama Brown





2108 Smooth Face

21SS Self-Storing Smooth Face Venting

21DV Smooth Face Dual Venting





BBW Sandtone - 2108


White

Oil Rubbed

Bronze

Acclimated Storm Doors

A variety of Non-Stock Colors Are Available! * Color swatches are not accurate for color matching, please contact your local dealer for more information.




Heavy Duty Aluminum Screen

The Acclimated Storm Door screen and screen frame are constructed with the finest quality heavy duty aluminum.



Heliarc-Welded Corners

Our doors have a lifetime warranty, guaranteed not to sag, bow, or bend. Typical storm doors are constructed with plastic or wooden gussets that separate over time preventing the door from closing properly.



Thick Extruded Aluminum

Our storm doors are constructed with extruded aluminum that is 30% thicker than standard storm doors. Other storm doors often contain foam or wood to stabilize the door because of the thinner gauge aluminum.



Fold-Back Wind Strap

Each unit comes with a fold-back wind strap





BBW Arctic White - 2155

Non-Stock Colors



Additional non-stock styles and colors are available, please contact your local dealer for more details.